



Micro Commercial Components 20736 Marilla Street Chatsworth CA 91311

Phone: (818) 701-4933 Fax: (818) 701-4939

MMST3904

Features

- Epitaxial Planar Die Construction
- Complementary PNP Type available (MMST3906)
- Ultra-small surface mount package
- Marking: K2N
- Lead Free Finish/RoHS Compliant ("P" Suffix designates RoHS Compliant. See ordering information)
- Epoxy meets UL 94 V-0 flammability rating
- Moisure Sensitivity Level 1
- Halogen free available upon request by adding suffix "-HF"

Maxim um Ratings

Symbol	Rating	Rating	Unit
V_{CEO}	Collector-Emitter Voltage	40	V
V_{CBO}	Collector-Base Voltage	60	V
V_{EBO}	Emitter-Base Voltage	6.0	V
lc	Collector Current-Continuous (1)	200	mA
P_{C}	Power dissipation (1)	200	mW
TJ	Junction Temperature	-55 to +150	°C
T_{STG}	Storage Temperature	-55 to +150	°C

Electrical Characteristics @ 25°C Unless Otherwise Specified Symbol Parameter Min Max Units

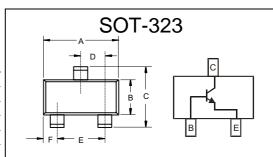
OFF CHARA	CTERISTICS (2)			
$V_{(BR)CEO}$	Collector-Emitter Breakdown Voltage	40 Vdc		Vdc
	(├=1.0mAdc, I₀=0)			
$V_{(BR)CBO}$	Collector-Base Breakdown Voltage	60		Vdc
. ,	(├=10uAdc, I _E =0)			
$V_{(BR)EBO}$	Collector-Emitter Breakdown Voltage	5.0		Vdc
. ,	(<u></u> =10uAdc, l _C =0)			
I _{CEX}	Collector-Base Cutoff Current		50	nAdc
	$(V_{CE}=30Vdc, V_{EB(OFF)}=3.0Vdc)$			
I _{BL}	Emitter-Base Cutoff Current		50	nAdc
	$(V_{CF}=30Vdc, V_{FR(OFF)}=3.0Vdc)$			

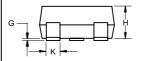
ON CHARACTERISTICS(2)

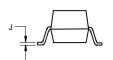
h _{FE}	DC Current Gain				
	(⊱=100uAdc, V _{CE} =1.0Vdc)	40			
	(b=1.0mAdc, V _{CE} =1.0Vdc)	70			
	(b=10mAdc, Vce=1.0Vdc)	100	300		
	(L=50mAdc, V _{CE} =1.0Vdc)	60			
	(b=500mAdc, V _{ce} =1.0Vdc)	30			
V _{CE(sat)}	Collector-Emitter Saturation Voltage				
. ,	(l _c =10mAdc, l _B =1.0mAdc) 0.25		0.25	Vdc	
	$(l_e=50 \text{mAdc}, l_e=5.0 \text{mAdc})$		0.30		
V _{BE(sat)}	Base-Emitter Saturation Voltage				
(***)	(b=10mAdc, b=1.0mAdc) 0.65 0.85		Vdc		
	(l _c =50mAdc, l _B =5.0mAdc)		0.95		

Note: 1. Valid provided that terminals are kept at ambient temperature.

NPN Small Signal Transistors

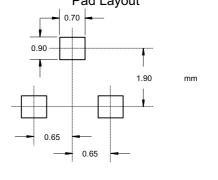






DIMENSIONS					
	INC	HES	М	М	
DIM	MIN	MAX	MIN	MAX	NOTE
Α	.071	.087	1.80	2.20	
В	.045	.053	1.15	1.35	
С	.079	.087	2.00	2.20	
D	.026 Nominal		0.65Nominal		
Е	.047	.055	1.20	1.40	
F	.012	.016	.30	.40	
G	.000	.004	.000	.100	
Н	.035	.039	.90	1.00	
J	.004	.010	.100	.250	
K	012	016	30	40	1

Suggested Solder Pad Layout



^{2.} Pulse test: Pulse width<300us, duty cycle<2%

MMST3904



SMALL SIGNAL CHARACTERISTICS

OWNEE OIGHAE	Ulining i Lilig i 100				
$C_{ m obo}$	Output Capacitance (V _{CB} =5.0Vdc, f=1.0MHz, I _E =0)			4.0	pF
C _{ibo}	Input Capacitance (V _{EB} =0.5Vdc, f=1.0MHz, l _C =0)			8.0	pF
h _{ie}	Input Impedance		1.0	10	kohms
h _{re}	Voltage Feedback Ratio	V _{CE} =10Vdc,l _C =1.0mAdc,	0.5	8.0	X 10 ⁻⁴
h _{fe}	Small Signal Current Gain	f=1.0KHz	100	400	
h _{oe}	Output Admittance		1.0	40	uS
f_{T}	Current Gain-Bandwidth Product (V _{CE} =20Vdc, I _C =10mAdc, f=100MHz)		300		NHz
NF	Noise Figure (V _{CF} =5.0Vdc, I _C =100uAdc, R _S =1.0KOHMS, f=1.0KHz)			5.0	dB

SWITCHING CHARACTERISTICS

td	Delay Time	V _{CC} =3.0Vdc, _C =100uAdc,	 35	ns
tr	Rise Time	$V_{BE(off)}$ =0.5Vdc, I_{B1} =1.0mAdc	 35	ns



Micro Commercial Components

Ordering Information:

Device	Packing
Part Number-TP	Tape&Reel 3Kpcs/Reel

Note: Adding "-HF" suffix for halogen free, eg. Part Number-TP-HF

IMPORTANT NOTICE

Micro Commercial Components Corp. reserves the right to make changes without further notice to any product herein to make corrections, modifications, enhancements, improvements, or other changes. **Micro Commercial Components Corp.** does not assume any liability arising out of the application or use of any product described herein; neither does it convey any license under its patent rights, nor the rights of others. The user of products in such applications shall assume all risks of such use and will agree to hold **Micro Commercial Components Corp.** and all the companies whose products are represented on our website, harmless against all damages.

LIFE SUPPORT

MCC's products are not authorized for use as critical components in life support devices or systems without the express written approval of Micro Commercial Components Corporation.

CUSTOMER AWARENESS

Counterfeiting of semiconductor parts is a growing problem in the industry. Micro Commercial Components (MCC) is taking strong measures to protect ourselves and our customers from the proliferation of counterfeit parts. MCC strongly encourages customers to purchase MCC parts either directly from MCC or from Authorized MCC Distributors who are listed by country on our web page cited below. Products customers buy either from MCC directly or from Authorized MCC Distributors are genuine parts, have full traceability, meet MCC's quality standards for handling and storage. MCC will not provide any warranty coverage or other assistance for parts bought from Unauthorized Sources. MCC is committed to combat this global problem and encourage our customers to do their part in stopping this practice by buying direct or from authorized distributors.